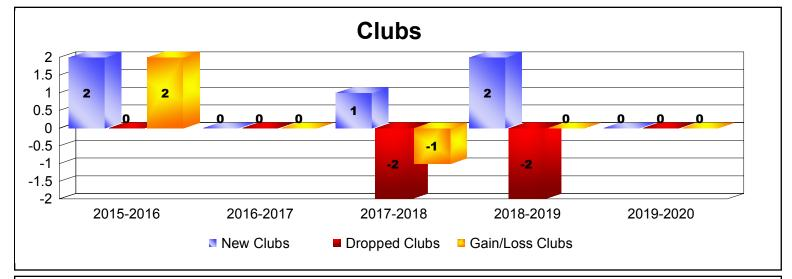
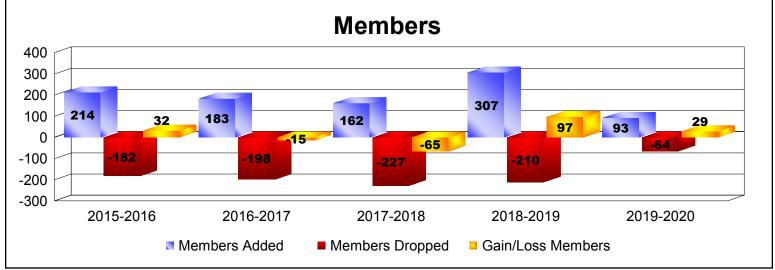
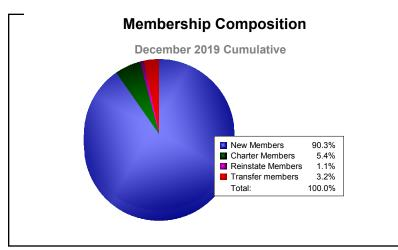
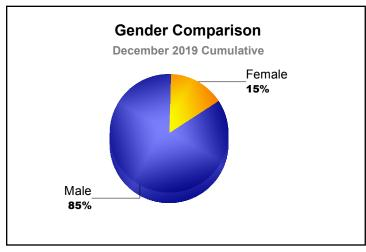
District 111BS As of December 2019 Cumulative

Year	New Clubs	Dropped Clubs	Gain/ Loss Clubs	New Members	Charter Members	Reinstate Members	Transfer Members	Total Member Added	Total Members Dropped	Gain/ Loss Members
2015-2016	2	0	2	158	41	1	14	214	-182	32
2016-2017	0	0	0	164	0	3	16	183	-198	-15
2017-2018	1	-2	-1	118	21	1	22	162	-227	-65
2018-2019	2	-2	0	144	102	3	58	307	-210	97
2019-2020	0	0	0	84	5	1	3	93	-64	29
Average	1	-1	0	134	34	2	23	192	-176	16









MBR0065 Page 1 of 1 1/6/2020 4:32:39AM